

## CS-417 INTRODUCTION TO ROBOTICS AND INTELLIGENT SYSTEMS

#### **Particle Filters**

Ioannis Rekleitis

## **Bayesian Filter**

- Estimate state **x** from data **Z** 
  - What is the probability of the robot being at x?
- **x** could be robot location, map information, locations of targets, etc...
- Z could be sensor readings such as range, actions, odometry from encoders, etc...)
- This is a general formalism that does not depend on the particular probability representation
- Bayes filter **recursively** computes the posterior distribution:

$$Bel(x_T) = P(x_T \mid Z_T)$$

## **Iterating the Bayesian Filter**

• Propagate the motion model:

$$Bel_{-}(x_{t}) = \int P(x_{t} \mid a_{t-1}, x_{t-1}) Bel(x_{t-1}) dx_{t-1}$$

Compute the current state estimate before taking a sensor reading by integrating over all possible previous state estimates and applying the motion model

• Update the sensor model:

$$Bel(x_t) = \eta P(o_t \mid x_t) Bel_{-}(x_t)$$

Compute the current state estimate by taking a sensor reading and multiplying by the current estimate based on the most recent motion history

## **Mobile Robot Localization**

## (Where Am I?)

- A mobile robot moves while collecting sensor measurements from the environment.
- Two steps, action and sensing:
  - Prediction/Propagation: what is the robots pose x after action A?
  - Update: Given measurement  $\mathbf{z}$ , correct the pose  $\mathbf{x}'$
- What is the probability density function (*pdf*) that describes the uncertainty P of the poses x and x'?

CS-417 Introduction to Robotics and Intelligent Systems

 $(X,Y,\theta)$ 

### **State Estimation**

• Propagation

$$P(x_{t+1}^{-} \mid x_t, \alpha)$$

• Update

$$P(x_{t+1}^+ | x_{t+1}^-, z_{t+1})$$



### **Traditional Approach Kalman Filter**

- Optimal for linear systems with Gaussian noise
- Extended Kalman filter:
  - Linearization
  - Gaussian noise models
- Fast!



## **Monte-Carlo State Estimation**

#### (Particle Filtering)

- Employing a Bayesian Monte-Carlo simulation technique for pose estimation.
- A particle filter uses N samples as a discrete representation of the probability distribution function (*pdf*) of the variable of interest:

$$S = [\vec{\mathbf{x}}_i, w_i : i = 1 \cdots N]$$

where  $\mathbf{x}_i$  is a copy of the variable of interest and  $\mathbf{w}_i$  is a weight signifying the quality of that sample.

In our case, each particle can be regarded as an alternative hypothesis for the robot pose.

The particle filter operates in two stages:

Prediction: After a motion (α) the set of particles
S is modified according to the action model

$$S' = f(S, \alpha, \nu)$$

where (v) is the added noise.

The resulting *pdf* is the <u>prior</u> estimate before collecting any additional sensory information.

## **Particle Filter (cont.)**

 Update: When a sensor measurement (z) becomes available, the <u>weights</u> of the particles are updated based on the likelihood of (z) given the particle x<sub>i</sub>

$$w_i' = P(z \,|\, \vec{\mathbf{x}}_i) w_i$$

The *updated particles* represent the posterior distribution of the moving robot.





- **In theory**, for an infinite number of particles, this method models the true *pdf*.
- **In practice**, there are always a finite number of particles.



## Resampling

For finite particle populations, we must focus population mass where the *PDF* is substantive.

- Failure to do this correctly can lead to divergence.
- •Resampling needlessly also has disadvantages.

One way is to estimate the need for resampling based on the variance of the particle weight distribution, in particular the coefficient of variance:

$$cv_t^2 = \frac{\operatorname{var}(w_t(i))}{E^2(w_t(i))} = \frac{1}{M} \sum_{i=1}^M (Mw_t(i) - 1)^2$$
$$ESS_t = \frac{M}{1 + cv_t^2}$$

CS-417 Introduction to Robotics and Intelligent Systems

## **Prediction: Odometry Error Modeling**

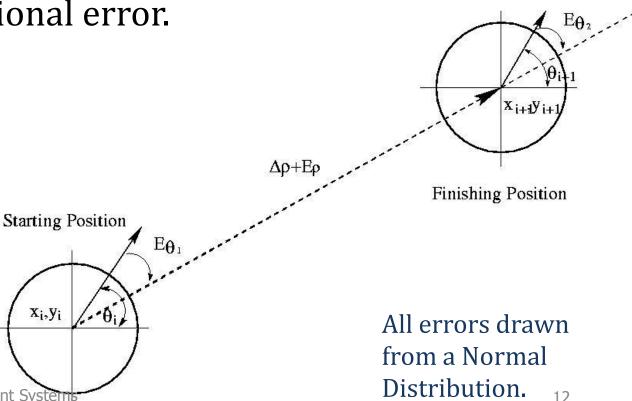
- <u>Piecewise linear motion</u>: a simple example.
- **Rotation**: Corrupted by Gaussian Noise. •
- Translation: Simulated by multiple steps. Each step models translational and rotational error.


x<sub>i</sub>,y<sub>i</sub>

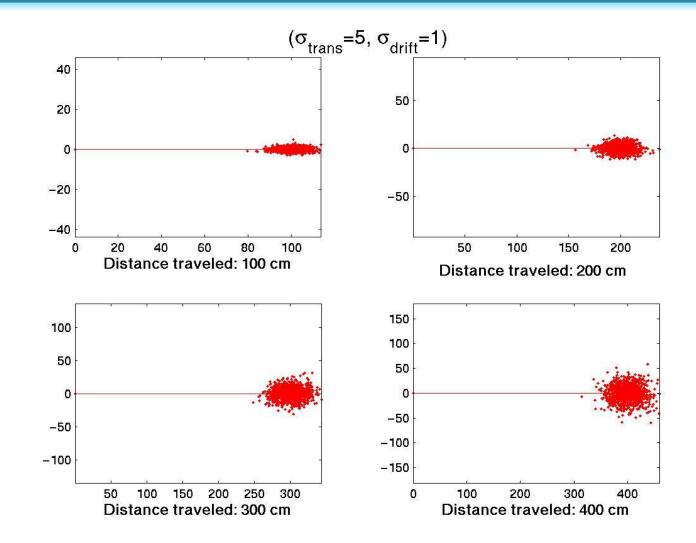
#### Single step:

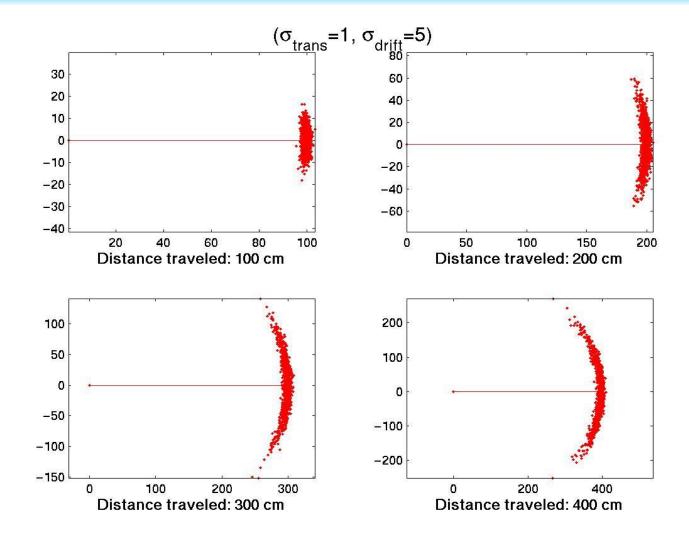
- Small *rotational* error (drift) before and after the translation.
- Translational error proportional to the distance traveled.

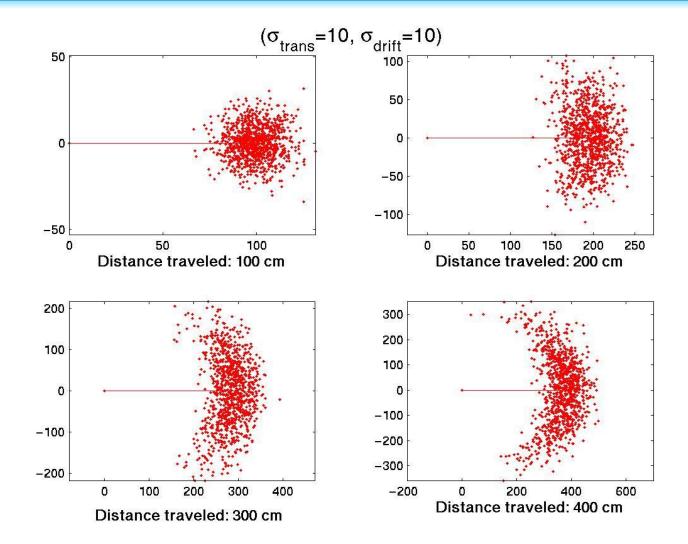
CS-417 Introduction to Robotics and Intelligent Systems

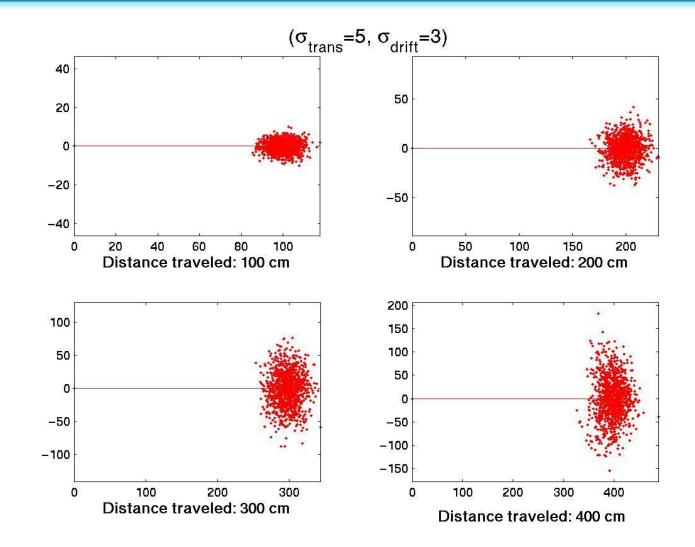




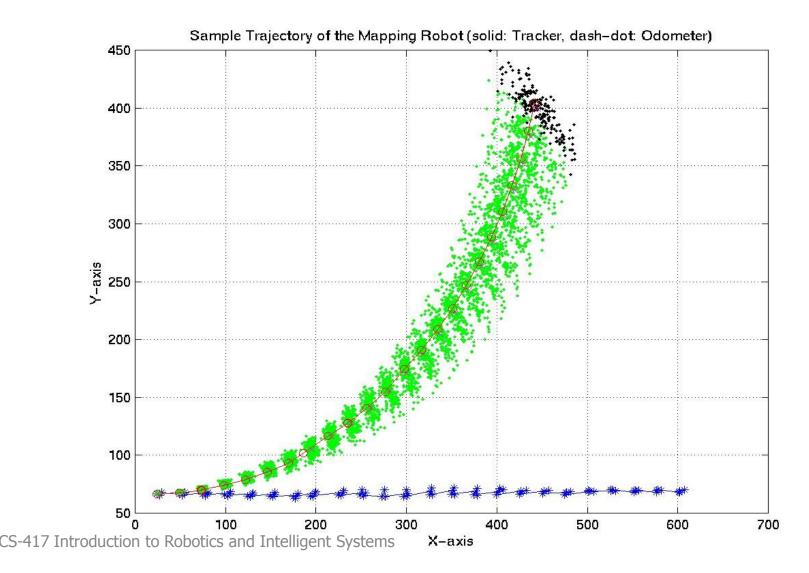








## **Prediction-Only Particle Distribution**



18

# Propagation of a discrete time system $(\delta t=1 \text{ sec})$

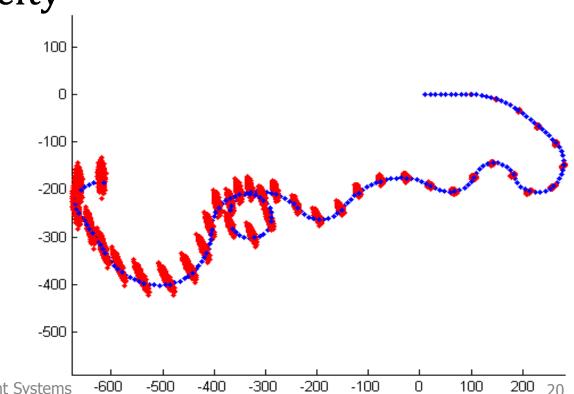
$$x_i^{t+1} = x_i^t + (v_t + w_{v_t})\delta t \cos \phi_i^t$$
$$y_i^{t+1} = y_i^t + (v_t + w_{v_t})\delta t \sin \phi_i^t$$
$$\phi_i^{t+1} = \phi_i^t + (\omega_t + w_{\omega_t})\delta t$$

Where  $W_{v_t}$  is the additive noise for the linear velocity, and  $W_{\omega_t}$  is the additive noise for the angular velocity

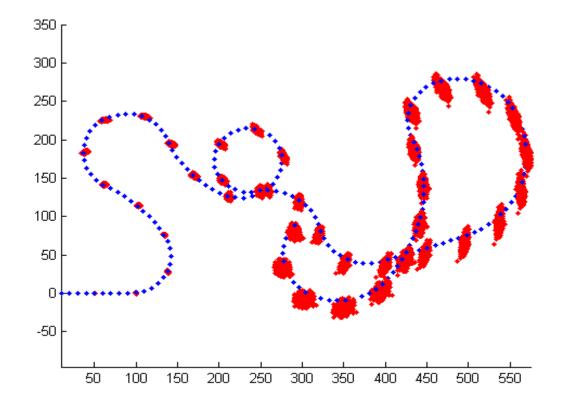


## **Continuous motion example**

- Dt=1sec
- Plotting 1 sample/sec all the particles every 5 sec
- Constant linear velocity
- Angular velocity changes randomly every 10 sec



### **Continuous motion example**



CS-417 Introduction to Robotics and Intelligent Systems

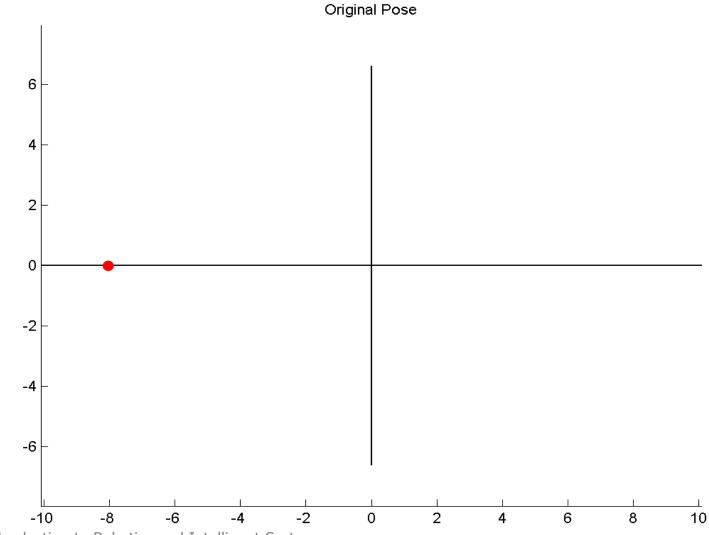
## **Prediction Examples Using a PF**

Piecewise linear motion

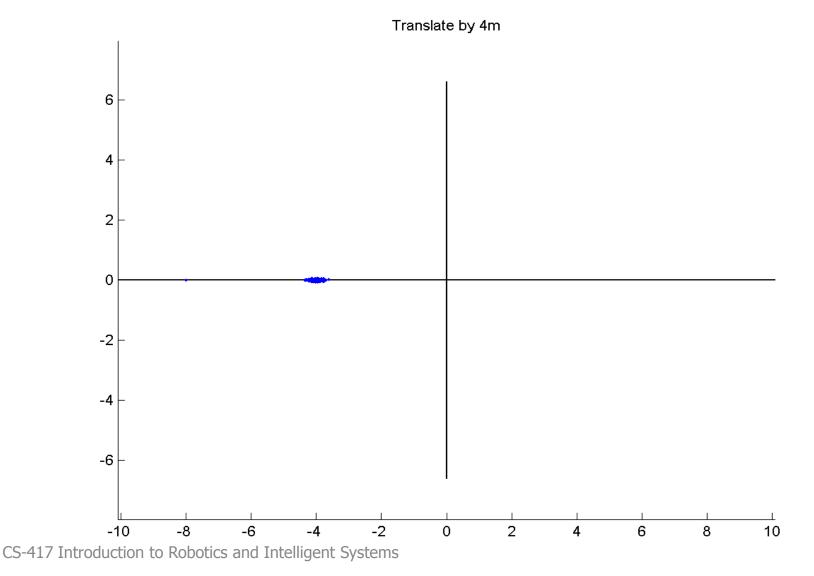
- (Translation and Rotation)
- Command success 70%
- Start at [-8,0,0]
- Translate by 4m
- Rotate by 30°
- Translate by 6m

CS-417 Introduction to Robotics and Intelligent Systems

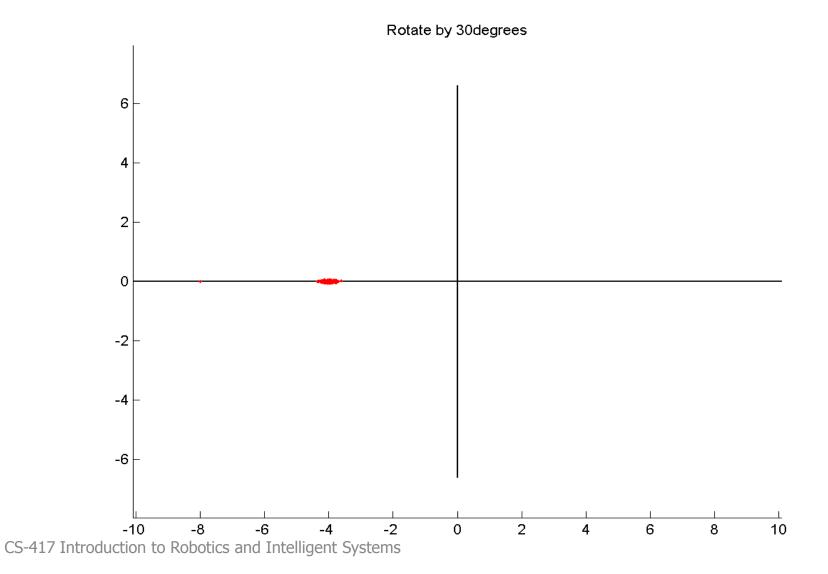
## Start [-8,0,0°]



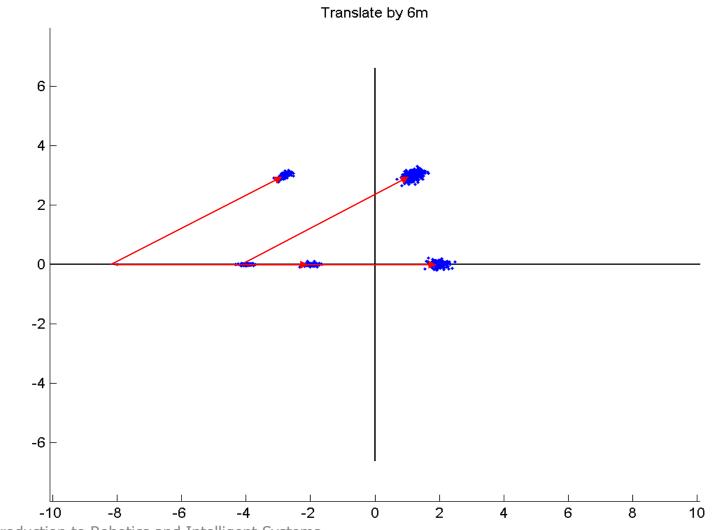
## **Translate by 4m**



### Rotate by 30°



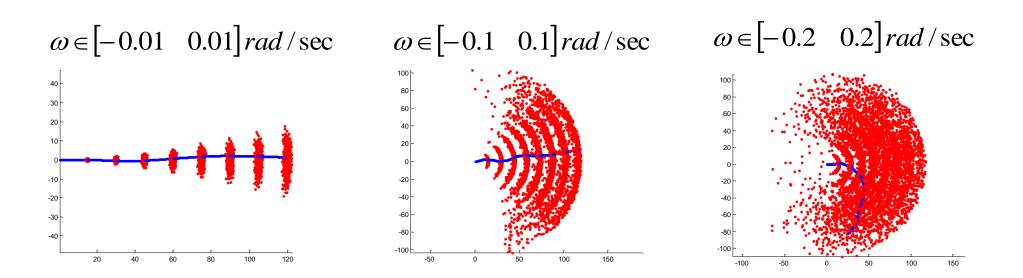
## Translate by 6m



- Known position, known orientation
- Bounded linear velocity [0.5 0.7] m/sec
- Bounded angular velocity
- Run 200 sec.
- Plotting every twenty fifth sec.

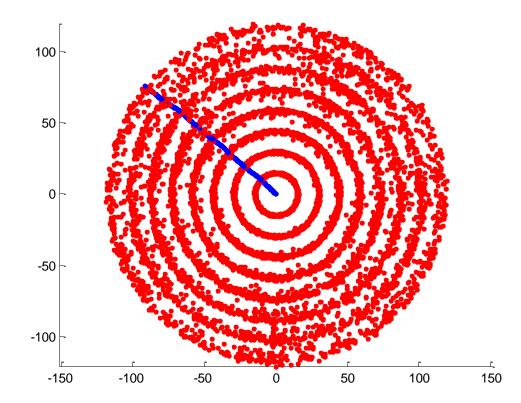


## **Bounded Velocities**



- Known position, unknown orientation
- Bounded linear velocity [0.5 0.7] m/sec
- Bounded angular velocity [-0.1 0.1] rad/sec
- Run 200 sec.
- Plotting every twenty fifth sec.





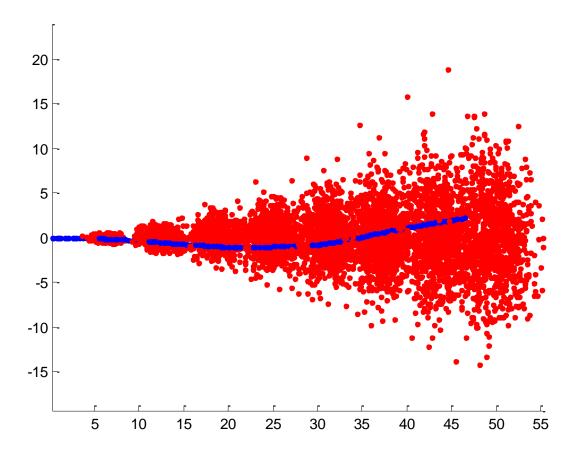
CS-417 Introduction to Robotics and Intelligent Systems

- Known position, known orientation
- Bounded linear velocity [0.0 0.5] m/sec
- Bounded angular velocity [-0.01 0.01] rad/sec
- Run 200 sec.
- Plotting every twenty fifth sec.

• For a particle to stay at the origin, it has to draw zero velocity 25 times in the row.



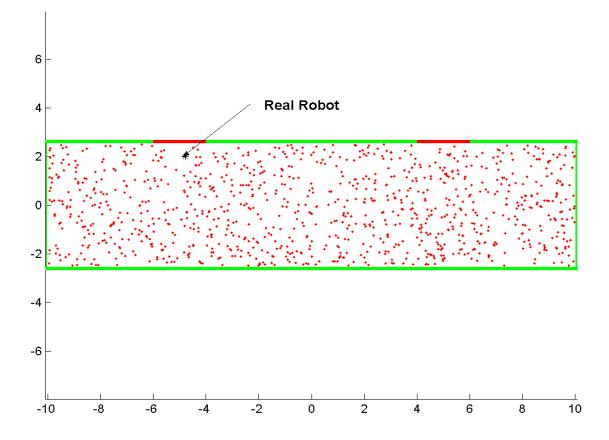
#### **Bounded velocities**



## **Update Examples Using a PF**

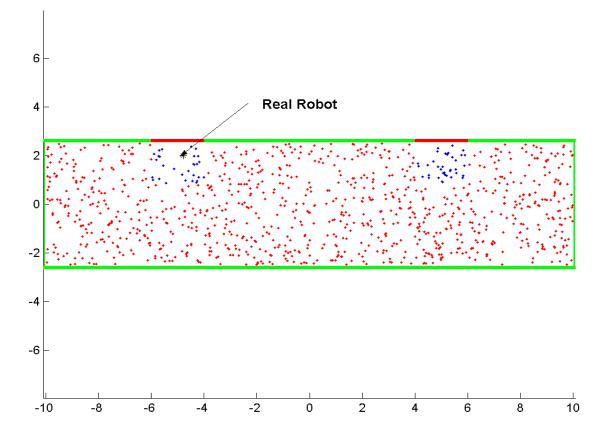


# Environment with two red doors (uniform distribution)

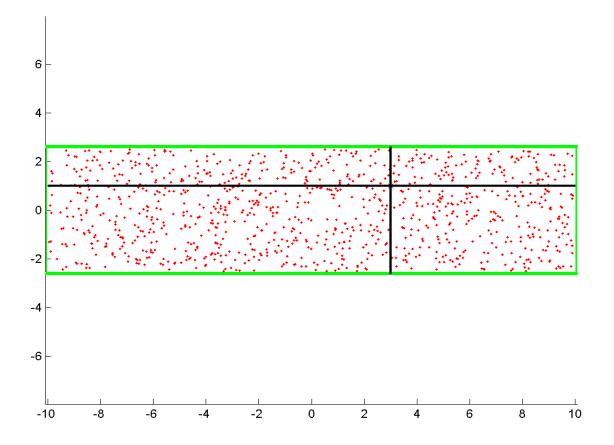


## Environment with two red doors

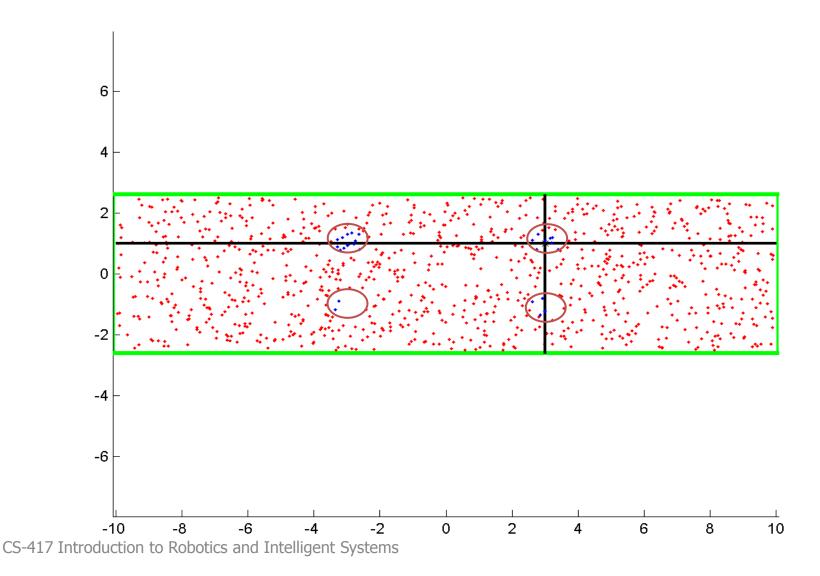
#### (Sensing the red door)

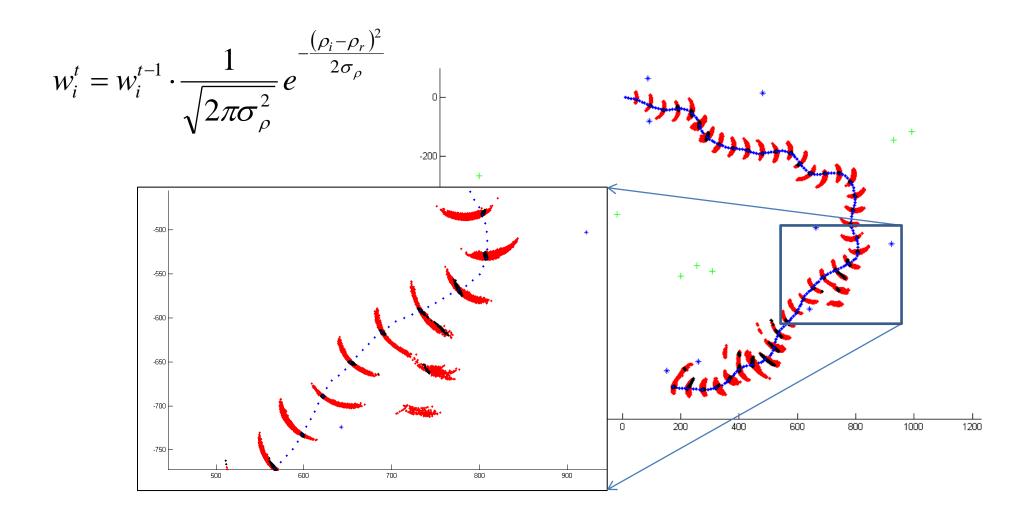


### **Sensing four walls**

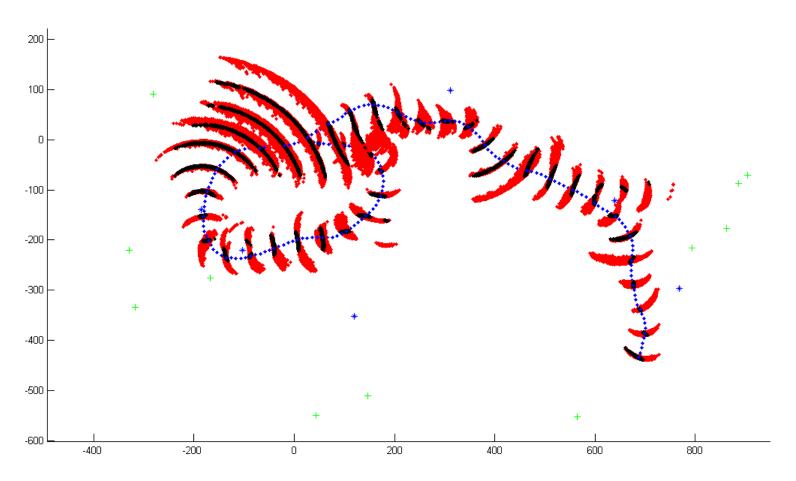


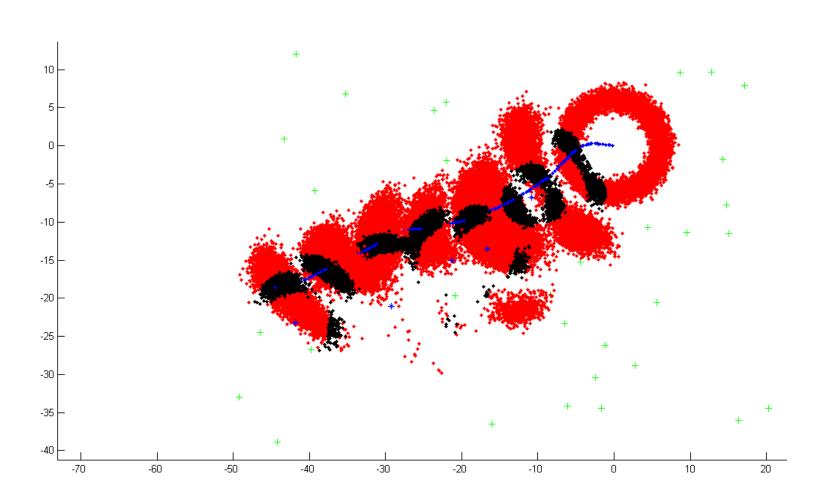
#### **Four possible areas**

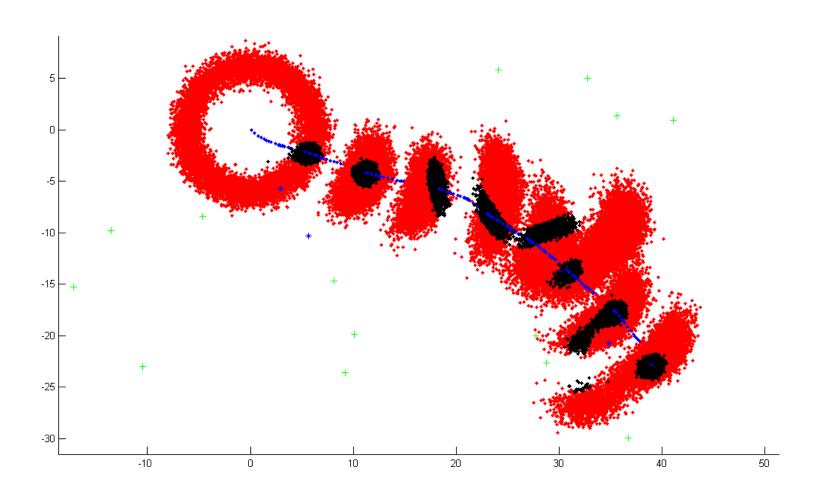


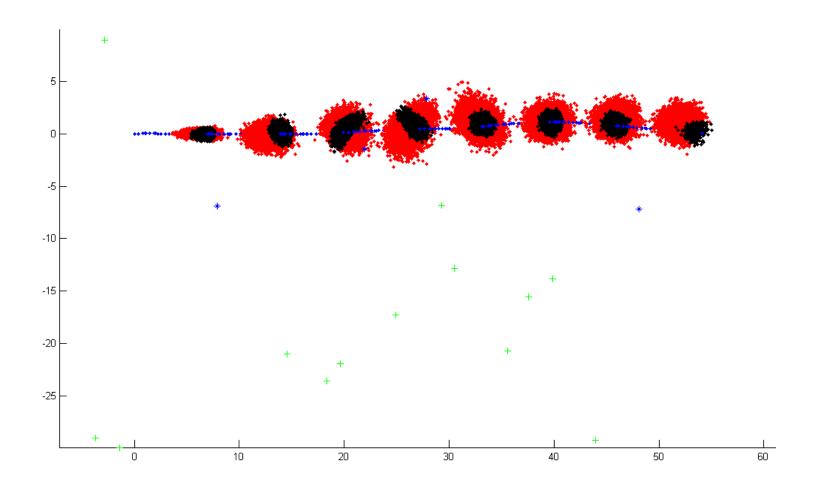




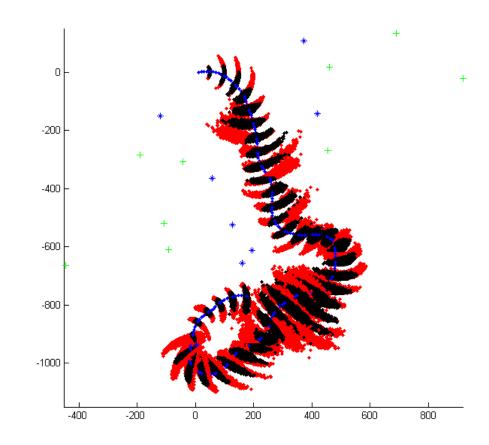


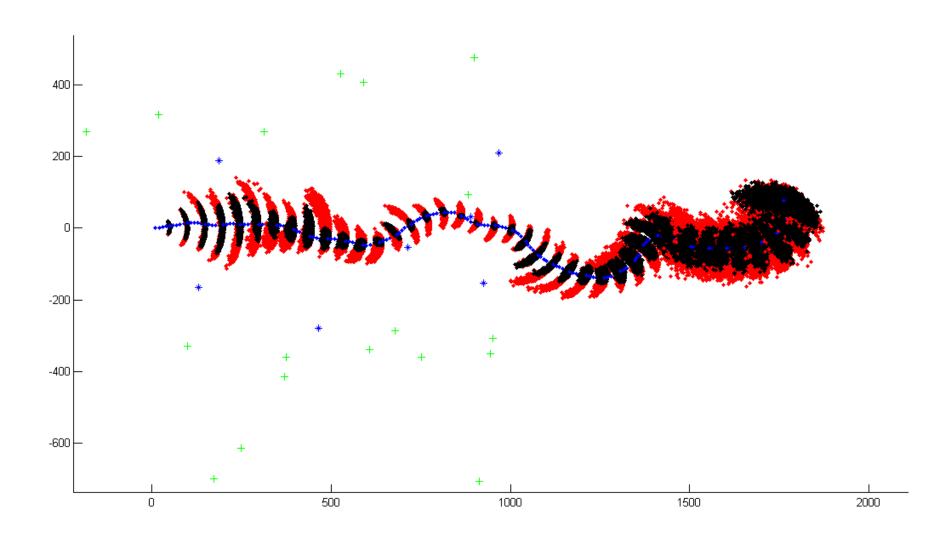




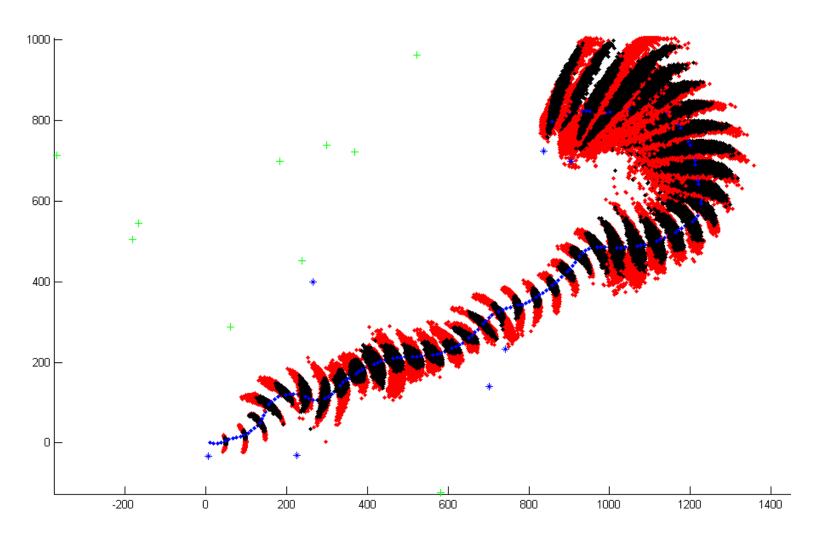


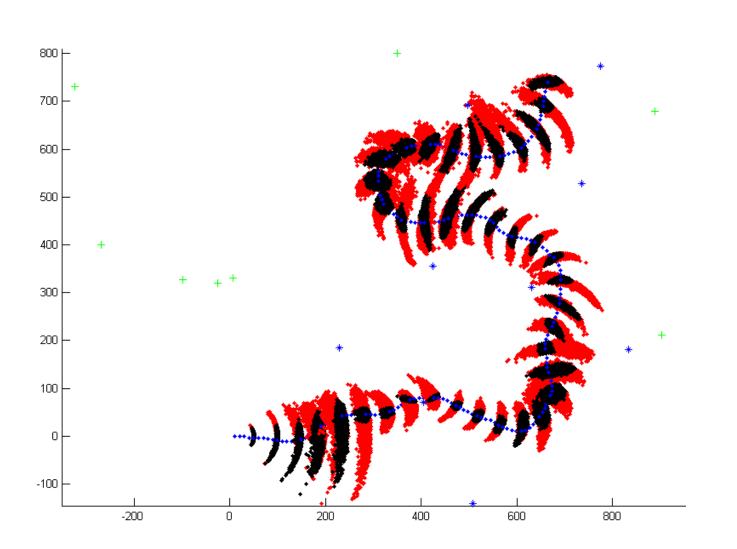
$$w_i^t = w_i^{t-1} \cdot \frac{1}{\sqrt{2\pi\sigma_{\varphi}^2}} e^{-\frac{(\varphi_i - \varphi_r)^2}{2\sigma_{\varphi}}}$$

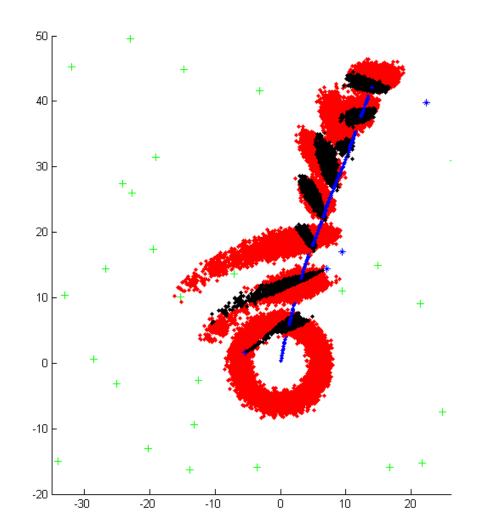




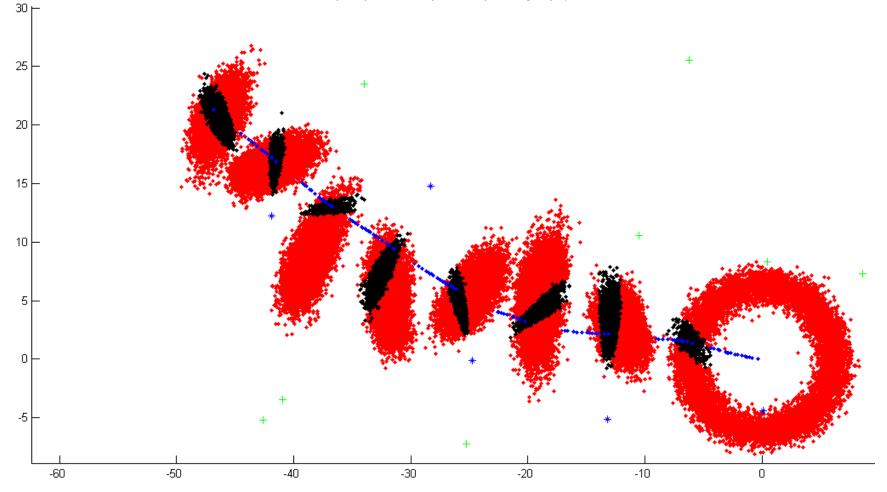


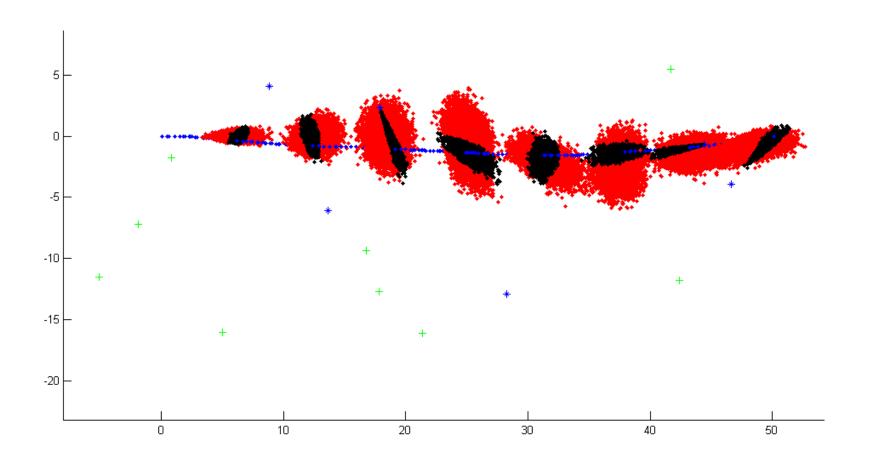




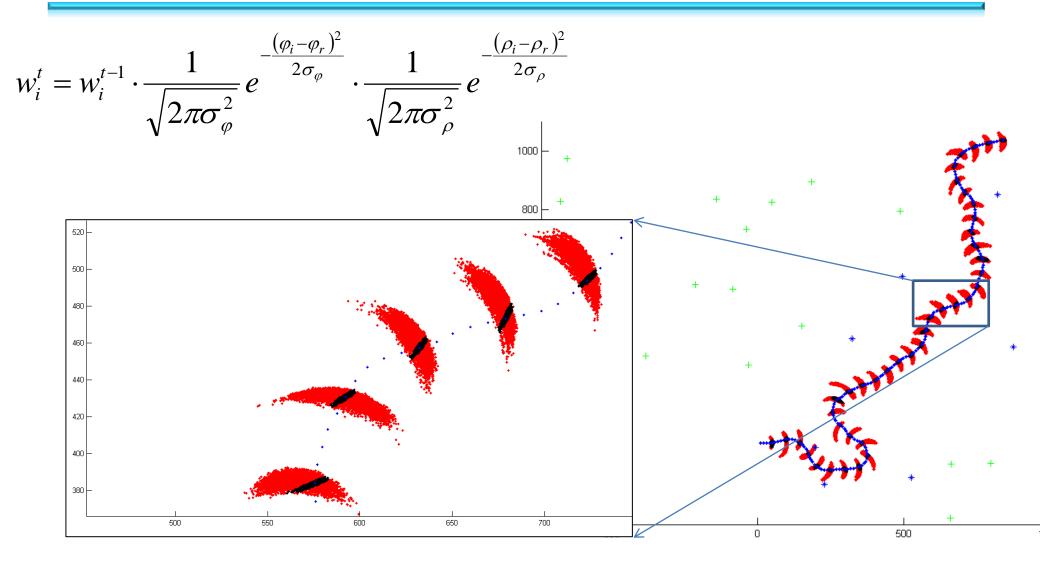


 $\forall$  in [0.0.5] m/sec, w in [-0.05.0.05], Bearing only update



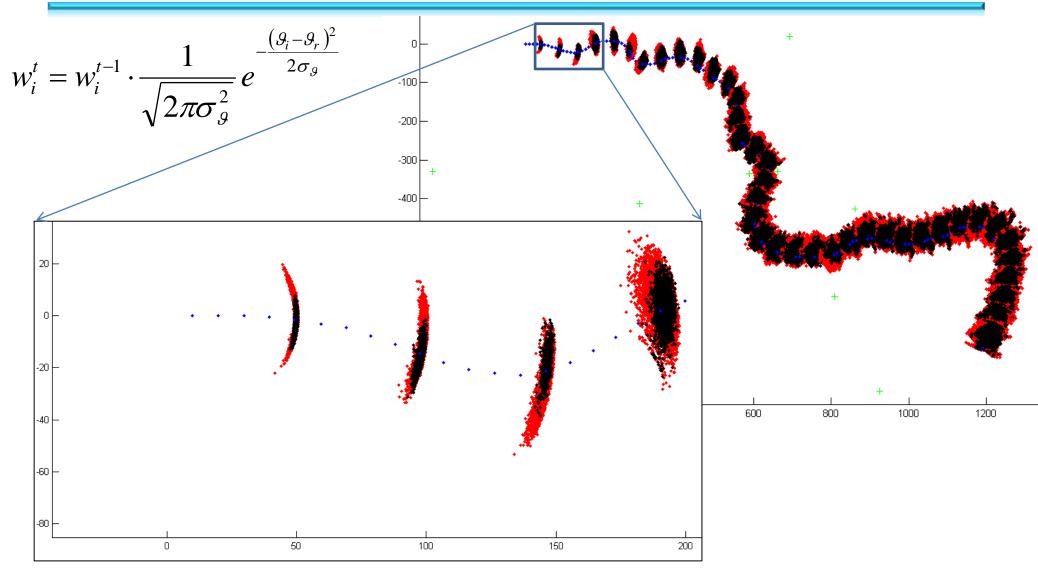


# **Update Range and Bearing**

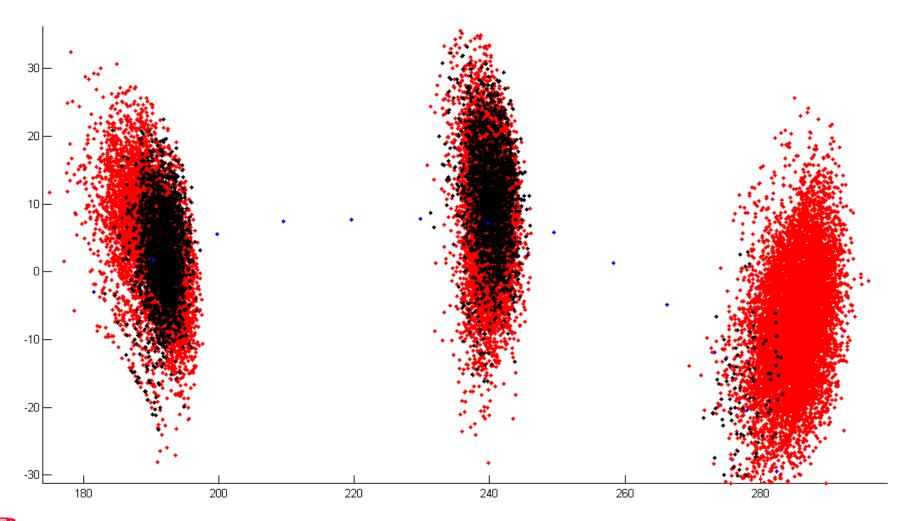




# **Update Compass only**

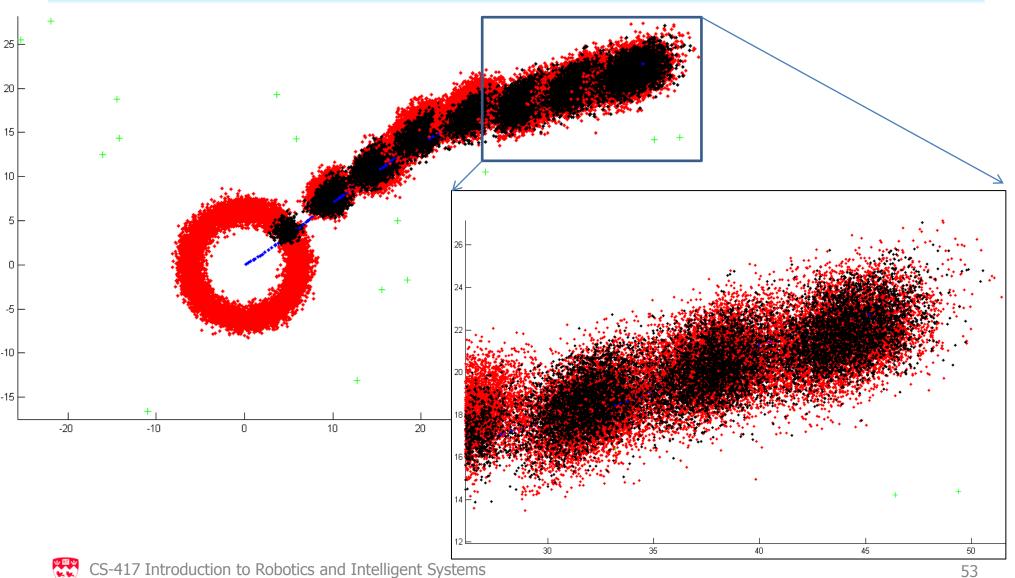


#### **Update Compass only**



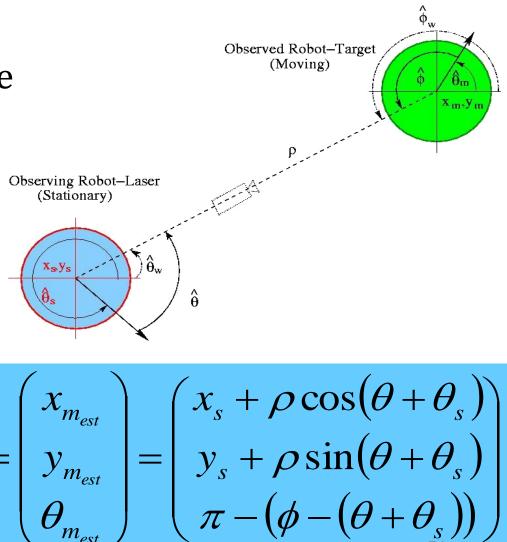
CS-417 Introduction to Robotics and Intelligent Systems

### **Update Compass only**



# **Cooperative Localization**

 Pose of the moving robot is estimated relative to the pose of the stationary robot.
Stationary Robot observes the Moving Robot.



CS-417 Introduction to Robotics and Intelligent Systems


**Robot Tracker Returns:** 

<ρ,θ,φ>

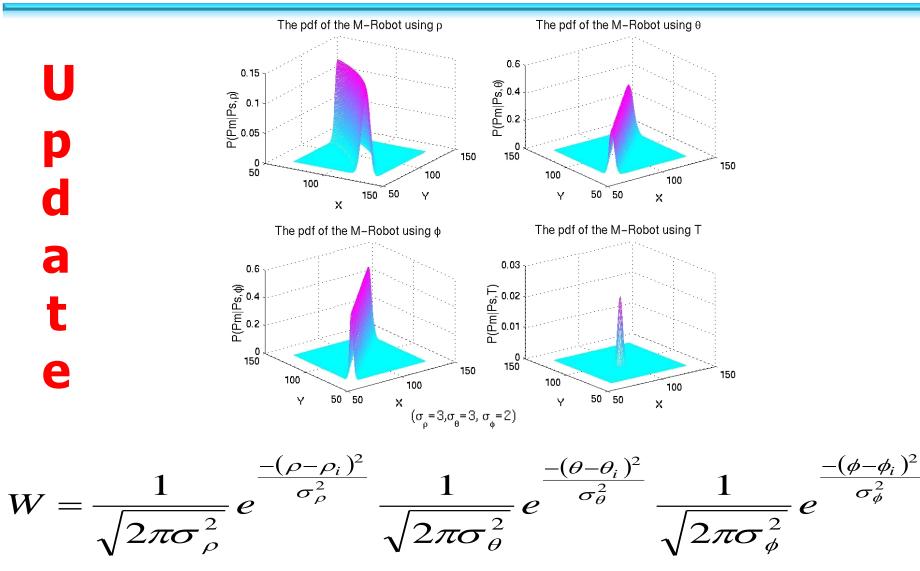
#### Laser-Based Robot Tracker



# Robot Tracker Returns: $<\rho,\theta,\phi>$

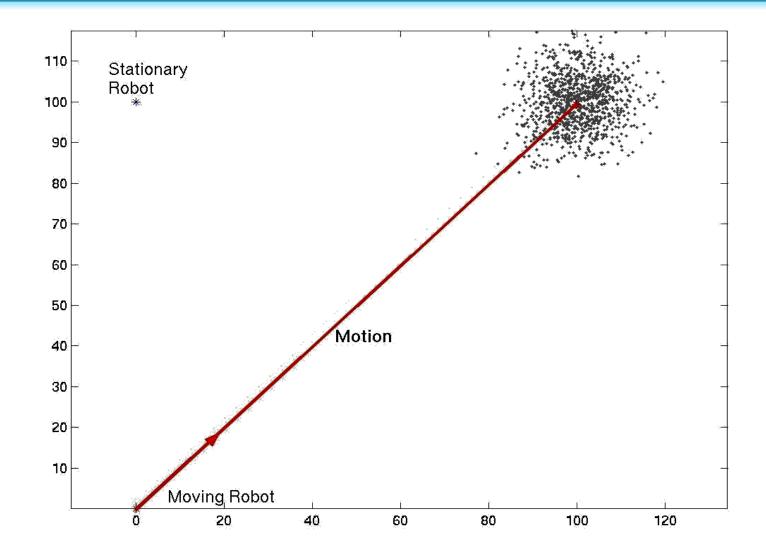


# **Tracker Weighting Function**

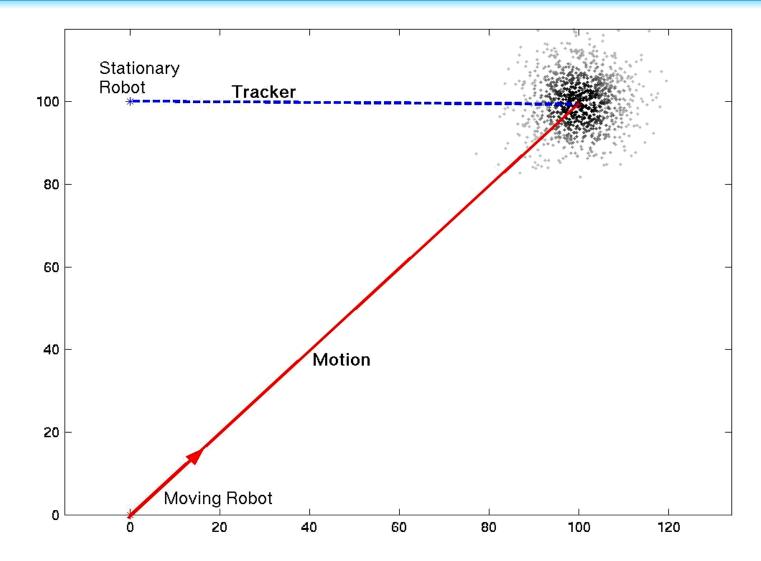


CS-417 Introduction to Robotics and Intelligent Systems

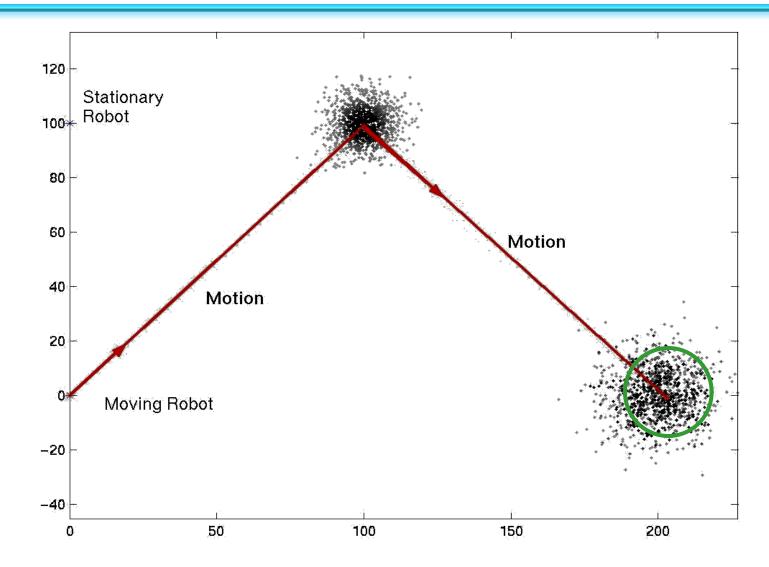
#### **Example: Prediction**



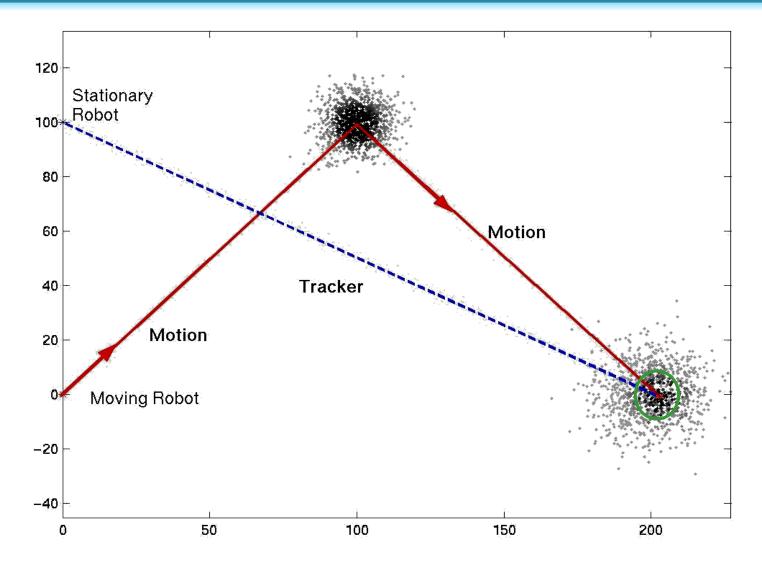
### **Example: Update**



### **Example: Prediction**



# **Example: Update**





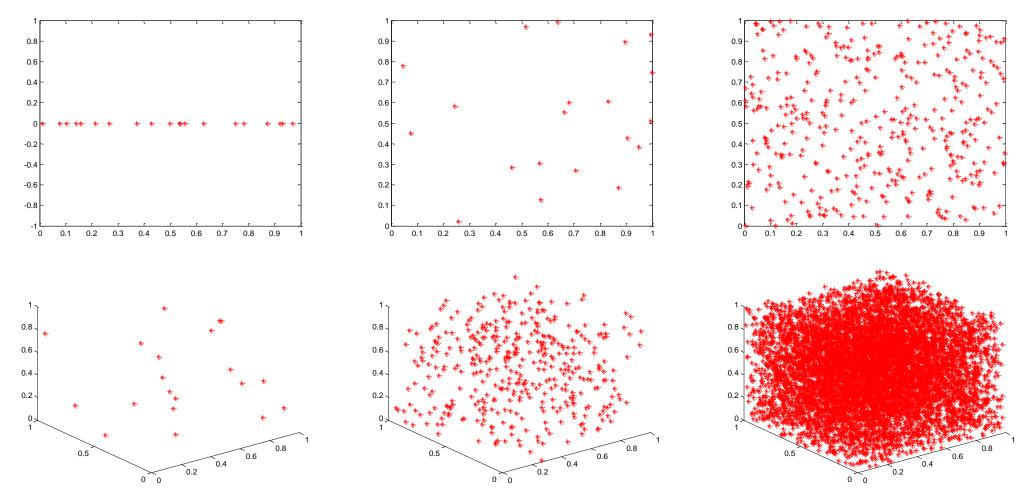
### Variations on PF

- Add some particles uniformly
- Add some particles where the sensor indicates
- Add some jitter to the particles after propagation
- Combine EKFs to track landmarks



# Keep in Mind:

• The number of particles increases with the dimension of the state space

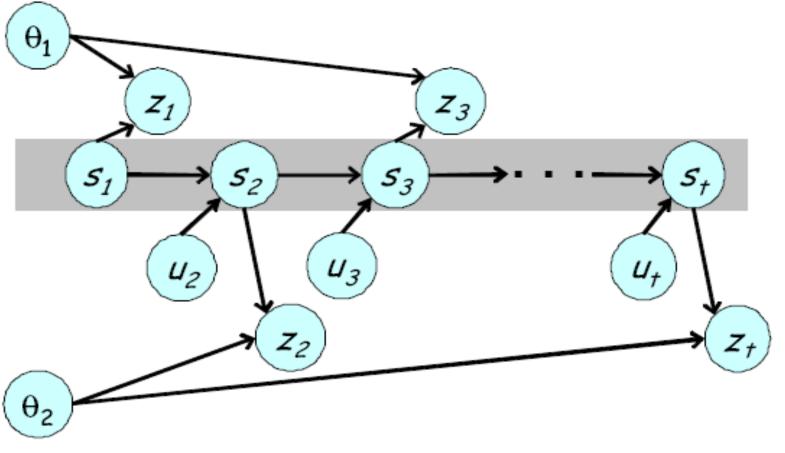


# **Complexity results for SLAM**

- n=number of map features
- Problem: naïve methods have high complexity
  - EKF models O(n^2) covariance matrix
  - PF requires prohibitively many particles to characterize complex, interdependent distribution
- Solution: exploit conditional independencies
  - Feature estimates are independent given robot's path



#### **Rao-Blackwellization**



#### Figure from [Montemerlo et al – Fast SLAM]

CS-417 Introduction to Robotics and Intelligent Systems

# **RBPF Implementation for SLAM**

- 2 steps:
  - Particle filter to estimate robot's pose
  - Set of low-dimensional, independent EKF's (one per feature per particle)
- E.g. FastSLAM which includes several computational speedups to achieve O(M logN) complexity (with M number of particles)

#### Questions

• For more information on PF:

http://www.cim.mcgill.ca/~yiannis/ParticleTutorial.html

• Thanks to D. Meger for his help with the RBPF work



#### References

- **Ioannis Rekleitis**. <u>A Particle Filter Tutorial for Mobile Robot Localization</u>. Technical Report TR-CIM-04-02, Centre for Intelligent Machines, McGill University, Montreal, Québec, Canada, 2004.
- **Ioannis M. Rekleitis**, Gregory Dudek and Evangelos Milios. Multi-robot Cooperative Localization: A study of Trade-offs Between Efficiency and Accuracy. In *Proc. of Int. Conf. on Intelligent Robots and Systems*, pp. 2690-2695, Lausanne, Switzerland, Oct. 2002.
- <u>Sequential Monte Carlo Methods in Practice</u>. Arnaud Doucet Nando de Freitas Neil Gordon (eds). Springer-Verlag, 2001, ISBN 0-387-95146-6.
- Isard M. and Blake A. <u>CONDENSATION conditional density propagation for visual tracking</u>. *Int. J. Computer Vision*, 29, 1, 5-28, 1998.
- F. Dellaert, W. Burgard, D. Fox, and S. Thrun. Using the condensation algorithm for robust, vision-based mobile robot localization. In Conf. on Computer Vision & Pattern Recognition, 1999.
- M. Montemerlo and S. Thrun. Fastslam 2.0: An improved particle filtering algorithm for simultaneous localization and mapping that provably converges. In *SODA '01: Proc. of the 12<sup>th</sup> annual ACM-SIAM symposium on Discrete algorithms,* pages 735–744, 2001.
- Doucet, A., de Freitas, N., Murphy, K., and Russell, S. 2000. Rao-Blackwellised particle filtering for dynamic Bayesian networks. In *Uncertainty in Artificial Intelligence*, pp. 176–183.
- <u>Sim, R.[Robert]</u>, <u>Elinas, P.[Pantelis]</u>, <u>Little, J.J.[James J.]</u>, A Study of the Rao-Blackwellised Particle Filter for Efficient and Accurate Vision-Based SLAM, <u>IJCV(74)</u>, No. 3, September 2007, pp. 303-318.
- M. Montemerlo, S. Thrun, D. Koller, and B. Wegbreit (2003). "FastSLAM 2.0: An Improved Particle Filtering Algorithm for Simultaneous Localization and Mapping that provably converges." *Eighteenth International Joint Conference on Artificial Intelligence (IJCAI)*.
- Doucet, A.; Johansen, A.M.; "<u>A tutorial on particle filtering and smoothing: fifteen years later</u>". *Technical report, Department of Statistics, University of British Columbia*. December 2008.
- Arulampalam, M.S., Maskell, S., Gordon, N. and Clapp, T. <u>A Tutorial on Particle Filters for nonlinear/non-Gaussian Bayesian Tracking</u>. IEEE Trans. Signal Processing, Vol. 50, No. 2, 2002. p.174-188.
- Sequential Monte Carlo Methods Homepage
- <u>Monte-Carlo Localization-in-action page</u>

